








#### What You Will Need to Get Started:

- Designer well versed in graphic design software
- Graphic design software
- White denim fabric
- Photos or scans of jeans and fabrics showing whiskers, wrinkles and distressed areas
- Denim textures put in repeat
- Denim jean pattern layouts



















Build the jean by placing your scan and photo imagery into the garment pattern

Denim jean pattern layout






Clean up image for uniform appearance





















Digital denim pattern

Denim texture 1

Denim texture 2

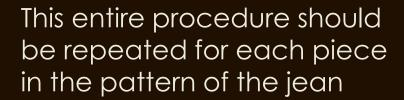




Place additional allover textures to create a realistic denim appearance

















Digitally print on white denim

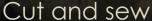






# DENIM









# DENIM



Imaginative possibilities by integrating original artwork







### Why Digital?

#### Benefits:

- Provides an alternative for sustainable processing
- Reduced water, energy and chemicals
- Limitless design capabilities

